ISSN: 2357-1330

https://doi.org/10.15405/epsbs.2019.05.02.16

AIMC 2018 Asia International Multidisciplinary Conference

EXTRACTION OF SILICA FROM RICE HUSK VIA ACID LEACHING TREATMENT

Noratiqah Syahirah Mohd Zarib (a), Shahrul Azam Abdullah (b)*, Noorina Hidayu Jamil (c) *Corresponding author

(a) Faculty of Mechanical Engineering, University Teknologi MARA (UiTM), 40450 Shah Alam, Selangor, Malaysia, eiqasyahirah@gmail.com

(b) Faculty of Mechanical Engineering, University Teknologi MARA (UiTM), 40450 Shah Alam, Selangor, Malaysia, shahrulazam@salam.uitm.edu.my

(c) Faculty of Mechanical Engineering Technology (Material Processing), University Malaysia Perlis, 02100 Padang Besar, Perlis, Malaysia, noorinahidayu@unimap.edu.my

Abstract

Rice husk has been used as a thermal energy source for electricity generation, resulting in the formation of silica from rice husk as a by-product. The purpose of this research is to analyse the effect of acid concentration through the extract of silica in the rice husk via acid leaching treatment, due to silica as a raw material that can be apply in industrial. Acid leaching treatment was implemented to extract the silica and organic in rice husk. Besides, the parameters such as concentration of acid and leaching time of organic and inorganic acid during leaching method were also compared. In this research, hydrochloric acid (HCL) and citric acid ($C_6H_8O_7$) were used for production of silica from rice husk. Various samples were characterized using Fourier Emission Scanning Electron microscopy (FESEM), X-ray diffraction (XRD) and X-ray fluorescence (XRF). The result indicates that highest percentage silica of rice husk after leaching was on 1.0M at 60 minutes and has an amorphous structure.

© 2019 Published by Future Academy www.FutureAcademy.org.UK

Keywords: Silica, rice husk, inorganic acid, organic acid, agriculture waste.

Unported License, permitting all non-commercial use, distribution, and reproduction in any medium, provided the original work is properly cited.

1. Introduction

Silica is a group of minerals composed of oxygen and silicon, with the two most torrential elements in the earth's crust. It also can exist in crystalline, amorphous and gel forms. It is the most abandon material on the earth's crust. It is composed of one atom of silicon and two atoms of oxygen by giving the resulting of the chemical formula SiO₂. Furthermore, silica within the years has gained major significance and various application in different industries such as rubber industry, pharmaceuticals and medicine. Hence, silica is also basic raw material that is widely used in electronics, ceramic, and polymer material industries. Because of its particles diameter, ultrafine silica powders have many technological applications, such as thixotropic agents, thermal insulators and composite fillers (Ghosh & Bhattacherjee, 2013).

Biomass is one of the most promising energy-carrying agent and can play an important role in environmentally friendly energy utilization. Rice husk (RH) is an agricultural waste containing high content of silica, distributed in high-volume worldwide. In Malaysia, 1.2 million tonnes of agricultural waste is disposed of into landfills annually. Most of rice husk will burn as fuel to generate energy resulting in the waste product, rice husk ash (RHA). If these RHA are not utilized, it will result in tremendous waste generation, energy loss and environmental pollution. Therefore, it is very important to find ways to utilize rice husk comprehensively. RH usually contains more than 60% of SiO₂, 10-40% carbon with minor mineral composition. RH has a relatively high content of inorganic compounds, representing approximately 20% of the dry weight of the husk (Farshid, Maryam, & Ali, 2015). Silica represents 94% of the total while the remaining 6% are K_2O , CaO, MgO, Al₂O₃, and P₂O₅ in decreasing concentrations (Givi, Rashid, & Aziz, 2010). The majority of rice husk applied as feed for livestock in Malaysia. However, the rice husk has limited applicability in stock-breeding, because it contains more than 70% of lignin-cellulose material and more than 20% of amorphous SiO₂ (Habeeb, & Mahmud, 2010). Rice husk removal during rice refining, creates disposal problem due to less commercial interest. Most of them are not practically use and significantly hazardous to environmental problem because of burning of rice husk. Industries use rice husk as fuel in boiler and power generation, the smoke generated because of burning often has unfavourable consequences on domestic as well as international environmental problems. Rice husk is generally not appropriate as cattle feed since its cellulose and other sugar contents are low. Rice husk are the major constituents of rice husks are cellulose, hemi-cellulose, lignin and ash (Uzunova, & Angelova, 2013). The ash mainly consists of silica (SiO₂) and some alkali metal impurities. The chemical composition of rice husk is similar to that of many common organic fibres and it contains of cellulose 40% to 50%, lignin 25% to 30%, ash 15% to 20% and moisture 8%-15% (Govinda, 2007).

2. Problem Statement

The problems statements are:

- Rice husk will be burned in open air or land fill but both approaches emit large quantity of CO₂ to the atmosphere. Removal of these agro-wastes develop a destruction problem because of lack of commercial interest.
- Most of them are not practically use and significantly hazardous to environmental problem because of burning of rice husk.
- Transportation and treatment of agro-wastes are uncertain due to lack of density.

• Commercial use of rice husk is the alternative solution to disposal problem.

3. Research Questions

Leaching treatment is a proper route to extract the silica. Organic acid which is Citric acid ($C_6H_8O_7$) and Inorganic acid; Hydrochloric acid (HCL) solution are conventionally used in leaching treatment to prepare the silica material. Hence, by using the citric acid and hydrochloric acid in leaching treatment may overcome the extraction of silica from rice husk that are dangerous for environmental and human's health. The objectives of this research were to study the effect of acid treatment in extraction of silica from rice husk using organic and inorganic acid leaching method and to obtain the optimum parameter of leaching treatment in extraction of silica from rice husk.

4. Purpose of the Study

This paper is focused on extraction of silica from rice husk by using an inorganic acid, hydrochloric acid (HCl) and organic acid, citric acid ($C_6H_8O_7$). The performance of this research is covered on characterization studies which are Field emission scanning electron microscopy (FESEM), X-ray fluorescence (XRF) spectroscopy, and X-ray diffraction (XRD) spectroscopy analysis. Chemical study for this research is covered by acid leaching treatment to determine the different concentration of acids and different leaching time to extract silica from rice husk. The acid solutions used in this research are hydrochloric acid (HCL) and citric acid ($C_6H_8O_7$). Both concentrations of reagents were varied from 0.1M, 0.5M and 1.0M while for leaching time varied 30 minutes, 60 minutes and 90 minutes.

5. Research Methods

Rice husk from Perlis is used in this research. It was supplied by BERNAS Company in rice straw form into powder. In this stages, rice husk was grinded by using Planetary Ring Mill (Malvern Panalytical) for 3 minutes at rotational speed of 600 rpm to become fine powder before acid leaching process.

About 15 grams of rice husk powder were stirred together with 500ml of hydrochloric acid (HCL) solution in a beaker. Different sample were prepared at different acid concentration which is 0.1M, 0.5M and 1.0M. The beaker was placed on the hot plate magnetic stirrer and the reaction time recorded was 30 minutes, 60 minutes and 90 minutes. This step was repeated using citric acid solution. The hydrolysis of polysaccharides such as cellulose and hemi-cellulose is depending on these parameters. After the acid leaching process, the water rinsing treatment of the rice husk was carried out with the distilled water at room temperature to remove the citric acid and hydrochloric acid content from the husk. The materials were dried at 60°C for 60 minutes in the furnace (Faizul, Abdullah, & Fazlul, 2014).

6. Findings

6.1. Visual Observation

Figure 1 show the image of sample of (a) untreated rice husk powder, (b) treated rice husk for 1.0 M of citric acid at 60 minutes and (c) treated rice husk for 1.0 M of hydrochloric acid at 60 minutes.




Figure 01. An image of sample of (a) untreated rice husk powder, (b) treated rice husk for 1.0 M of citric acid at 60 minutes and (c) treated rice husk for 1.0 M of hydrochloric acid at 60 minutes

Figure 1 (a) show that the colour of the untreated rice husk is light and white in colour. While Figure 01(b) shows the treated rice husk is in brownish in colour and Figure 1(c) show the sample is from light creamy colour into black in which is darker than Figure 1(b). This is because HCL is strong acid that give an organized distribution and removed impurities of elements.

6.2. Chemical composition analysis of untreated rice husk (RH).

Two types of citric acid and hydrochloric acid were used. The chemical composition was analysed by using X-ray fluorescence spectrometer (XRF) shown in Table 1. It was found that untreated RH contains 82.8% of SiO₂.

Compound	Concentration	Compound	Concentration
SiO ₂	82.80	P_2O_5	0.112
Fe ₂ O ₃	0.510	K ₂ O	1.021
CaO	0.480	Na ₂ O	0.230
MnO	1.090	Al ₂ O ₃	0.210

 Table 01.
 XRF of untreated rice husk(RH)

6.3. Chemical composition analysis of treated rice husk (RH) using citric acid solution.

Table 2 shows the chemical compositions of treated rice husk via the citric acid solution leaching treatment with different concentrations. The stirring time is 30 minutes, 60 minutes and 90 minutes. The samples dried at 110°C.

Table 02. SiO₂ and Fe₂O₃ content of untreated rice husk and treated rice husk at various concentration and stirred time.

Citric acid content	Stirring time(min)	SiO ₂ (wt %)	Fe ₂ O ₃ (wt %)
Rice husk (untreated)	-	82.8	0.510
0.1M	30	96.7	0.190
0.1M	60	98.3	0.200
0.1M	90	98.4	0.061
0.5M	30	94.4	0.410
0.5M	60	94.4	0.400
0.5M	90	94.9	0.370
1.0 M	30	91.8	0.200
1.0 M	60	98.6	0.368

1.0 M 90	96.7	0.040
----------	------	-------

As shown in Table 2, the purity of the silica (SiO_2) of citric acid $(C_6H_8O_7)$ solution increased from 82.8 % in untreated rice husk up to maximum percentage in 1.0 M at 60 minutes which is 98.6 % as compared to other concentration when applying the citric acid solution. Among the metallic elements, iron oxide (Fe₂O₃) highly reduced from 0.51 % of untreated rice husk to 0.190 % for 0.1 M at 30 minutes. The impurities were removed from the husk via chelate reaction between carboxyl groups (-CHOOH) and the metal elements. This is because in term of leaching process, most elements that absorbed is silica (SiO₂) extracted from rice husk. Hence, silica (SiO₂) is very hard and rigid, and this is due to the strong covalent bond that exists between silicon and oxygen in the properties. Thus, it is shown in the figures that citric acid leaching treatment is significantly useful and effective to remove impurities and increased the purity of silica in rice husk.

6.4. Chemical composition analysis of treated rice husk (RH) using hydrochloric acid solution

Table 3 shows the chemical compositions of treated rice husk via the hydrochloric acid solution leaching treatment with different concentrations. The stirring time is 30 minutes, 60 minutes and 90 minutes. The samples dried at 110°C. As shown in Table 3, the purity of the silica (SiO₂) from rice husk leached with hydrochloric acid (HCl) increased from 82.8 % in untreated rice husk is up to maximum percentage in 1.0 M at 60 minutes which is approximately 99.3 % compared to other concentration when applying the hydrochloric acid solution. Acid treated proved to be efficient in removing some impurities to a lower level. Among the metallic elements, Fe₂O₃ is highly reduced from 0.51 % of untreated rice husk to 0.130 % for 0.5 M at 60 minutes. Thus, it is shown in this figure that hydrochloric acid (HCL) leaching treatment is significantly useful and efficient compared to citric acid solution to remove impurities and increased the purity of silica in rice husk. This is due to because weight percentage of silica form rice husk that leached with hydrochloric acid (HCL) is higher than citric acid.

and stirred time.				
Citric acid content	Stirring time(min)	SiO ₂ (wt %)	Fe ₂ O ₃ (wt %)	
Rice husk (untreated)	-	82.8	0.510	
0.1M	30	94.7	0.410	
0.1M	60	95.8	0.570	
0.1M	90	95.6	0.600	
0.5M	30	98.7	0.276	
0.5M	60	98.6	0.130	
0.5M	90	98.3	0.190	
1.0 M	30	98.6	0.130	
1.0 M	60	99.3	0.240	
1.0 M	90	98.6	0.260	

Table 03. SiO_2 and Fe_2O_3 content of untreated rice husk and treated rice husk at various concentration and stirred time.

The adsorption of silica from rice husk which in-leaching with hydrochloric acid (HCL) also increased. Hence, it is shown in this table that hydrochloric acid (HCL) leaching treatment is significantly useful and efficient compared to citric acid solution to remove impurities and increased the purity of silica

in rice husk. This is due to weight percentage of silica form rice husk that leached with hydrochloric acid (HCL) is higher than citric acid. This research can be concluded whether weight percentage of HCL is higher than citric acid, both are significantly better at remaining of silica and removing these impurities. This table can be explained that silica can be extracted more or absorbed using HCL solution compared to citric acid solution. This is due to leaching with hydrochloric acid (HCL) can dissolve inorganic impurities such as metals contained in rice husk up to enlarge the pores. When the pore is increased, the surface area of the material increased as well.

6.5. Phase Analysis of Untreated Rice Husk (RH)

The phase analysis was made by X-ray diffraction analysis for rice husk with Cu K α radiation in 2 θ range between 10° to 70°. While the step scan was performed with 2° per minutes. At y- axis, it shows the intensities of the peak and x –axis is the range of phase in 2 θ . XRD analysis was carried out for rice husk, RH and give a resulting in amorphous structure as shown in Figure 2. The major reflection or peaks of SiO₂ occur at Bragg 2 θ angles of 22.089 °and 34.839 ° for untreated rice husk.

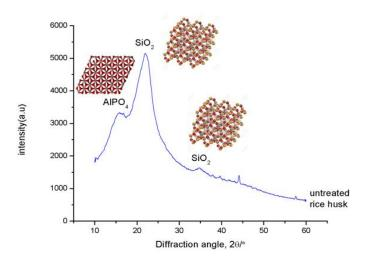


Figure 02. XRD pattern of the untreated rice husk.

6.6. Phase analysis of treated rice husk (RH)

Figure 3 show the X-ray diffraction pattern for 3 samples. The major reflection or peaks of SiO₂ occur at Bragg 2 θ angles of 22.089° and 44.289° for untreated rice husk. The major reflection or peaks of SiO₂ occur at Bragg 2 θ angles of 23.2° for 1.0 M of citric acid is 23.2° and 35.14°. While the peaks of SiO₂ for 1.0 M of hydrochloric acid is 22.5° and34.99°. The intensity of SiO₂ is sharper with higher intensity corresponding to the powder that was process with leaching treatment by 1.0 M of citric acid at 1 hour stirred time. Figure 3 is also represented the theoretical positions of the main reflex ions of the phases cristobalite of SiO₂ and not much difference peaks were found in these positions. The results obtained allowed to conclude that extracted silica produced has an amorphous structure. Amorphous substances display an atomic arrangement that is either random or has very short-range order. In conclusion, all these samples proved that these surfaces are in amorphous structure.

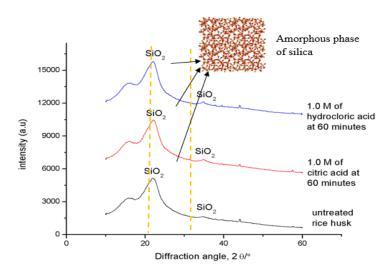


Figure 03. XRD pattern of the rice husk obtained by the leaching treatment.

6.7. Morphology Surface Analysis

Field emission scanning electron microscopy (FESEM) provides information on the morphology, topography, composition and crystallography of the rice husk. Hence, Field emission scanning electron microscopy (FESEM) provides topographical and elemental information at magnifications of 10X to 300,000X with virtually unlimited depth of field. Untreated rice husk and both chemically treated (1.0 M of citric acid and 1.0 M of hydrochloric acid) were examined by Fourier Electron scanning electron microscopy (FESEM) in order to find out the effect of chemical treatment on silica. Figure 4 show the FESEM image of (a) untreated rice husk, (b) 1.0 M of treated rice husk using 1.0 M of citric acid at 60 minutes and (c) 1.0 M of treated rice husk using 1.0 M of hydrochloric acid at 60 minutes.




Figure 04. FESEM image of (a) untreated rice husk, (b) 1.0 M of treated rice husk using 1.0 M of citric acid at 60 minutes and (c) 1.0 M of treated rice husk using 1.0 M of hydrochloric acid at 60 minutes at magnification of 5000X

From Figure 4(a) show that the surface is smooth and not decomposed because the sample is not treated with any chemical or any treatment. Figure 4(b) show an irregular surface because of contacting surface area between particles. Hence, the surfaces of SiO_2 particles tend to be rough. This phenomenon results in an increase in the contacting surface area between particles and tends to be particulate in the samples. Hence, the particles are decomposed and the distribution of the particles is inhomogeneous. Figure

4(c) show flaky shape at the SiO₂ particles and rough in surface. HCL is an inorganic acid and strong acid give an organized distribution and flake-like structure of rice husk powder to fine and become agglomerate. It can be observed that smaller particles in the submicron range aggregated to form particle sizes in range of several microns. Hence, powders adhere together and agglomerated due to the leaching treatment.

The silica and metallic impurities distribution of both acid leaching treatments were analysed by using EDX and results are presented in Figure 5. It was detected that It was detected that SiO2 is the most concentrated in weight percent which is 83.98 wt % than other impurities. This is due to the bonding of oxygen (O2) and silicon (Si). The inorganic impurities, mainly potassium (K) was also still present in husk and concentrated in the surface (Fig 5.a). Figure 4(b) show the weight percent of SiO2 is 89.67 % gives slightly increased than the weight percent of the sample on Figure 5.a. Therefore, the new surface enriched in potassium (K) will be beneficial to the removal of K during the leaching process. Figure 5.c lists the EDX analysis of sample and it was detected that SiO₂ is most concentrated in weight percent which is 82.22 % slightly decrease than weight percent of SiO₂ at citric acid. This is because the bonded between these two oxygen (O2) and silica (S) are stronger. Besides that, by increasing the time for the extraction time, the result showed that, the yield of the amorphous silica is also increasing.

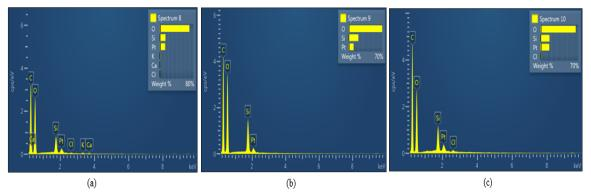


Figure 05. EDX analysis of leaching process; (a) untreated rice husk, (b) 1.0 M of citric acid at 60 minutes and (c) 1.0 M of hydrochloric acid at 60 minutes

The silica and metallic impurities distribution of both acid leaching treatments were analysed by using EDX and results are presented in Figure 4. It was detected that It was detected that SiO_2 is the most concentrated in weight percent which is 83.98 wt % than other impurities. This is due to the bonding of oxygen (O_2) and silicon (Si). The inorganic impurities, mainly potassium (K) was also still present in husk and concentrated in the surface (Fig 05.a). Figure 5.b show the weight percent of SiO_2 is 89.67 % gives slightly increased than the weight percent of the sample on Figure 5.a. Therefore, the new surface enriched in potassium (K) will be beneficial to the removal of K during the leaching process. Figure 5.c lists the EDX analysis of sample and it was detected that SiO_2 is most concentrated in weight percent which is 82.22 % slightly decrease than weight percent of SiO_2 at citric acid. This is because the bonded between these two oxygen (O_2) and silica (S) are stronger. Besides that, by increasing the time for the extraction time, the result showed that, the yield of the amorphous silica is also increasing.

6 Conclusion

The properties of silica dioxide (SiO₂) produced via acid leaching treatment process has been studied. The extraction of silica is obtained by grinding the rice husk through powder. Then the samples were stirred with 1.0 M of citric acid and 1.0 M of hydrochloric acid for 60 minutes. In this study, for characterization techniques, 18 samples were analysed using XRF and it is proven that highest silica content of rice husk increased from 82.8 % to 99.3% by 1.0 M of HCL at stirring time of 60 minutes and 82.8 % to 98.6 % by 1.0 M of citric acid at stirring time 60 minutes after leaching treatment. These samples can be used as alternated material for silica source. The silica extraction and its morphological study are done by using FESEM. Amorphous silica is observed. The recycling of major disposal product of rice husk was developed. Hence, untreated rice husk shown that SiO2 consist of smooth surface and for sample of 1.0 M citric acid showed the surface is rough and particulates. Sample of 1.0 M of HCL showed the surface is in flaky shape at the SiO2 particles and rough in surface. Through XRD, it has been proven all these samples are in amorphous phase.

References

- Faizul, C. P., Abdullah, C., and Fazlul, B., (2014). Extraction of Silica from Palm Ash Using Organic Acid Leaching Treatment. *Engineering Materials*, 594-595, 329-333.
- Farshid G., Maryam M., and Ali M.S. (2015). Production of Silica Nanoparticles from Rice Husk as Agricultural Waste by Environmental Friendly Technique. *Journal of Industrial and Engineering Chemistry*, 50, 79-85.
- Ghosh, R., and Bhattacherjee, S. (2013). A Review Study on Precipitated Silica and Activated Carbon from Rice Husk. *Chemistry Engineering Process Technology*, *4*, 150-156.
- Givi, A. N., Rashid, S. A., and Aziz, F. N. A. (2010). Contribution of Rice Husk Ash to the Properties of Mortar and Concrete: A Review. *American Science*, *6*, 157-165.
- Govinda, V. M. H. (2007). Silicon Oxide (SiOx, 0<x<2): a Challenging Material for Optoelectronics. *Scientific and Industrial Research*, *39*, 495–501.
- Habeeb, G. A., and Mahmud, H. B. (2010). Study on Properties of Rice Husk Ash and Its Use as Cement Replacement Material. *Material Research*, *13*, 185-190.
- Uzunova S., and Angelova D. (2013). Liquid-Phase Sorption of Oil by Carbonized Rice Husks: Impact of Grain Size Distribution on the Sorption Kinetics. *Journal of Chemical Technology and Metallurgy*, 48(5), 505-512.